

TEST REPORT

Applicant: Secukey Technology Co., Ltd

Product Name: Mini Access Control

Product Type: S7

Tested Date: 2020-12-01 to 2020-12-03

Issued Date: 2020-12-04

Shenzhen BCTC Testing Co., Ltd.



IP CODE Report EN 60529

Degrees of protection provided by enclosures

Report Reference No...... BCTC2011096400S

Date of issue 2020-12-04

Total number of pages.....: 11

Testing laboratory : Shenzhen BCTC Testing Co., Ltd.

1-2/F., East of B Building, Pengzhou Industrial Park, Fuyuan 1st Road,

Qiaotou, Fuyong Street, Bao'an District, Shenzhen, Guangdong, China

Applicant Secukey Technology Co., Ltd

5/F, Building 13, Longbi Industrial Park, Dafa Road, Bantian, Longgang Address:

District. Shenzhen

Standard EN 60529:1989+A1:1999+A2:2013

Procedure deviation: N/A.

Non-standard test method: N/A.

Type of test object Mini Access Control

Trademark: /

Manufacturer Secukey Technology Co., Ltd

5/F, Building 13, Longbi Industrial Park, Dafa Road, Bantian, Longgang Address

District, Shenzhen

Model/type reference S7

IP CODE...... IP66

Test Result: P(Pass)



Testing procedure and testing location:

Testing Laboratory...... Shenzhen BCTC Testing Co., Ltd.

Address.....: 1-2/F., East of B Building, Pengzhou Industrial Park,

Fuyuan 1st Road, Qiaotou, Fuyong Street, Bao'an District,

Shenzhen, Guangdong, China

Zero Xiao

Tested by (name, function, signature)....: (Project Handler)


Approved by (name, function, signature) Alan Xiang (Reviewer)





Possible test case verdicts :	
test case does not apply to the test object:	N(.A.)
test object does meet the requirement:	P(ass)
test object does not meet the requirement:	F(ail)

General remarks:	
"(see remark #)" refers to a remark appended to the report.	Attached with: Photo
"(see appended table)" refers to a table appended to the report.	
Throughout this report a comma is used as the decimal separator.	
The test results presented in this report relate only to the object tested.	
This report shall not be reproduced except in full without the written approval of the testing laboratory.	



No.: BCTC/RF-SA-012



	EN 60529				
Clause	Requirement - Test	Result - Remark	Verdict		
5	Degrees of protection against access to hazard	lous parts and against solid	Р		
	foreign objects indicated by the first characteri	stic numeral			
5.1	Protection against access to hazardous parts		Р		
	First characteristic numeral is 6 Protected against access to hazardous parts with a wire. The access probe of 1,0 mm shall not penetrate		Р		
5.2	Protection against access solid foreign objects		Р		
	First characteristic numeral is 6 Dust-tight No ingress of dust		Р		

6	Degrees of protection against ingress of water indicated by the second characteristic numeral	
	Second characteristic numeral is 6	Р
	Protected against powerful water jets .Water projected in powerful jets against the enclosure	
	from any direction shall have no harmful effects.	

10	Marking	Р	
	The requirements for marking shall be specified in the relevant product standard. Where appropriate, such a standard should also specify the method of marking which is to be used when - one part of an enclosure has a different degree of protection to that of another part of the same enclosure; - the mounting position has an influence on the degree of protection; -the maximum immersion depth and time are indicated.	P	Merchan

11	General requirements for tests	/////	I P
11.1	Atmospheric conditions for water or dust Tests: Temperature range: Relative humidity: 25% to 75% Air pressure: 15 "C to 35 "C 86 kPa to 106 kPa (860 mbar to 1 060 mbar).		
11.2	Test samples The tests specified in this standard are type tests.		P

12	Tests for protection against access to hazardous parts indicated by the first characteristic numeral		Р
12.1	Access probes The test wire of 1,0 mm shall not penetrate and adequate clearance shall be kept		P
12.2	Test conditions For tests on low-voltage equipment, a low-voltage		P




	EN 60529			
Clause	Requirement - Test	Result - Remark	Verdict	
	supply (of not less than 40 V and not more than 50 V) in series with a suitable lamp should be connected between the probe and the hazardous parts inside the enclosure. Hazardous live parts covered only with varnish or paint, or protected by oxidation or by a similar process, are covered by a metal foil electrically connected to those parts which are normally live in operation. The signal-circuit method should also be applied to the hazardous moving parts of high-voltage equipment. Internal moving parts may be operated slowly, where this is possible.			
12.3	Acceptance conditions:The protection is satisfactory if adequate clearance is kept between the access probe and hazardous parts.		Р	

13	Tests for protection against solid foreign object characteristic numeral	ts indicated by the first	Р
13.1& 13.2	Test means & Test conditions Test means and the main test conditions are given in Table VII		Р
13.3	Acceptance conditions for first characteristic numerals 1,2,3,4 The protection is satisfactory if the full diameter of the probe specified in Table VII does not pass through any opening.		N
13.4	Dust test for first characteristic numerals 5 and 6 The test is made using a dust chamber incorporting the basic principles shown in figure 2 whereby the powder circulation pump may be replaced by other means suitable to maintain the talcum powder in suspension in aclosed test chamber. The talcum powder used shall be able to pass through a aquare-meshed sieve the nominal wire diameter of which is 50µm and the nominal width of a gap between wires 75µm. The amount of talcum powder to be used is 12kg per cubic metre of the test chamber volume. It shall not have been used for more than 20 tests.		P

14	Tests for protection against water indicated by the second characteristic numeral		P
14.1	Test means & Test conditions Test means and the main test conditions are given in Table VIII		Additi Pi
14.2	Test conditions		Р
14.2.6	Test for second characteristic numeral 6: with the 12.5mm nozzle		Р
14.3	Acceptance conditions After testing in accordance with the appropriate requirements of 14.2.1 to 14.2.5 the enclosure		Р



	EN 60529			
Clause	Requirement - Test	Result - Remark	Verdict	
	shall be inspected for ingress of water. It is the responsibility of the relevant Technical Committee to specify the amount of water which may be allowed to enter the enclosure and the details of a dielectric strength test, if any. In general, if any water has entered, it shall not: -be sufficient to interfere with the correct operation of the equipment or impair safety; - deposit on insulation parts where it could lead to tracking along the creepage distances; - reach live parts or windings not designed to operate when wet; - accumulate near the cable end or enter the cable if any. If the enclosure is provided with drain-holes, it should be proved by inspection that any water which enters does not accumulate and that it drains away without doing any harm to the equipment. For enclosures without drain-holes, the relevant product standard shall specify the acceptance conditions if water can accumulate to reach live parts.			




No.: BCTC/RF-SA-012



Photo:

EUT Photo 1



EUT Photo 2





EUT Photo 3



EUT Photo 4





EUT Photo 5



EUT Photo 6





STATEMENT

- 1. The equipment lists are traceable to the national reference standards.
- 2. The test report can not be partially copied unless prior written approval is issued from our lab.
- 3. The test report is invalid without stamp of laboratory.
- 4. The test report is invalid without signature of person(s) testing and authorizing.
- 5. The test process and test result is only related to the Unit Under Test.
- 6. The quality system of our laboratory is in accordance with ISO/IEC17025.

7.If there is any objection to report, the client should inform issuing laboratory within 15 days from the date of receiving test report.

Address:

1-2/F., East of B Building, Pengzhou Industrial Park, Fuyuan 1st Road, Qiaotou, Fuyong Street, Bao'an District, Shenzhen, Guangdong, China

TEL: 400-788-9558

P. C.: 518103

FAX: 0755-33229357

Website: http://www.bctc-lab.com

E-Mail: bctc@bctc-lab.com.cn

**** END ****