

Small Pre-Load Electric Latch (NC Type), 400N

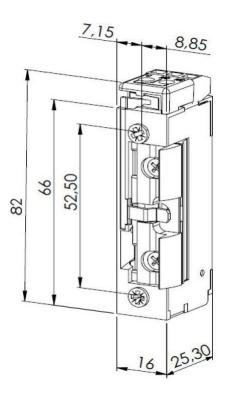


Specifications



12-24V AC/DC NC Fail-Secure Metal doors, Wood doors Adjustable 82 (L) x 16 (L) x 25.3 (A) mm Up to 5000 N Opens up with a pre-load up to 400N

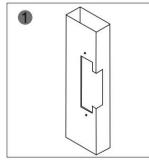
Dimension

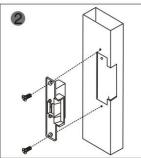


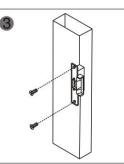




Drilling Diagram









Fit in the electric latch.

Finished.

Cut a hole according to the size Mount the lock and connect of the latch.

the power to perform a test.

Warranty

Every product marketed by Triplo W Lda., have a two-year warranty for manufacturing defects.

Every equipment sold is checked at our facilities for defects; and if it is unrepairable, it shall be replaced with a new product, according to the corresponding warranty.

For additional information check our conditions of sale at:

http://www.triplow.pt/loja/termos-e-condicoes